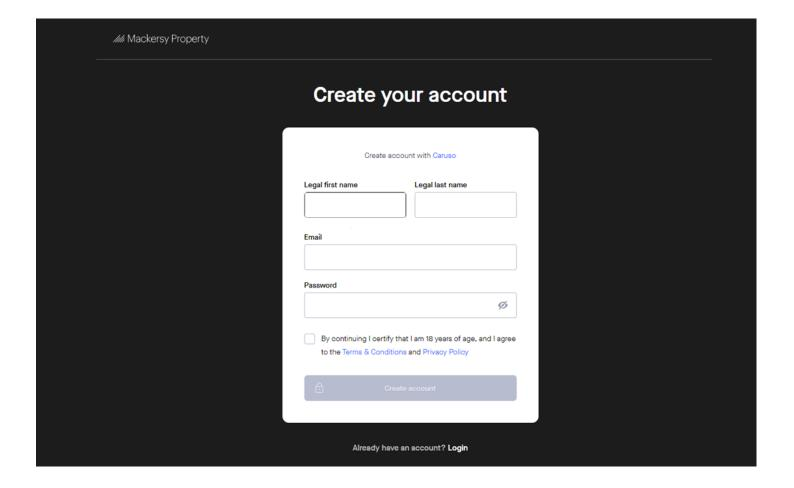
Caruso How To Guide

Creating an account

New investors. This article describes how to create an account in the Investor Portal.

- 1. Go to the **Investor Portal.**
- 2. Complete the required fields and set a password to create your account.
- 3. Click to tick the box and accept the "Terms and Conditions and Privacy Policy".
- 4. Click "Create account".

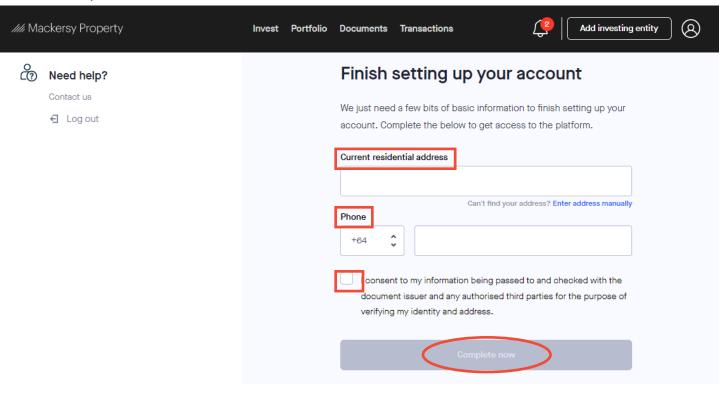


Caruso How To Guide

Creating an account

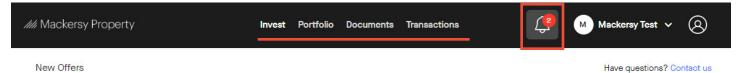
Finish setting up your account. You will need to add your residential address and phone number.

- 5. Click the **tick box** to consent to your information being checked and verified.
- 6. Click "Complete now".



Your account has been activated. Have a look around the portal and complete any outstanding notifications.

Your notifications will be found on the navigation bar, shown as a "bell" symbol. The number next to it will show you how many notifications you have. View the help guide on how to finish setting up your account here: https://www.mackersyproperty.co.nz/investor-portal-help





Mackersy Drury Limited Partnership





